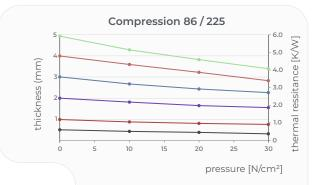
86/225 & 86/228


Silicone Gap Pad


Benefits

- \cdot Good price performance ratio
- Very soft to compensate mechanical impacts like vibrations
- \cdot Elastic behavior
- · Also available as a double layer material



Properties	Unit	86 / 225	86/228
Properties	Unit	86/225	00/220
Colour		orange	pink/orange
Assembly		single layer, fibre glass reinforce- ment up to 4.0 mm	double layer carrier film 86/52 in 0.125 mm
Thermal Properties*			
Thermal resistance $R_{_{th}}$	K/W	1.2	1.2
Thermal conductivity $\boldsymbol{\lambda}$	W/mK	2.0	2.0
Electrical Properties**			
Dielectric breakdown voltage U _{d;AC}	kV	6.0	6.0
Volume resistivity	Ωm	2.2 x 10 ¹¹	2.8 x 10 ¹¹
Dielectric loss factor tan δ		1.0 x 10 ⁻³	1.0 x 10 ⁻³
Dielectric constant ϵ_r		3.6	2.5
Mechanical Properties			
Hardness	Shore 00	30-45	30-45
Young ´s modulus	N/cm ²	58	160
Physical Properties			
Application temperature	°C	-40 to +180	-40 to +180
Density	g/cm³	1.65	1.95
Total mass loss (TML)	Ma%	< 0.44	< 0.44
Flame rating	UL-94	V-0	
Possible thickness	mm	0.5 - 5.0	0.5 - 5.0





At maximum pressure, Gap Pads (SOFTTHERM® Films) should not be compressed beyond 30% of the original thickness. In case the material should be compressed more than 30%, the SOFTTHERM® material may leak out.

* Measured @ thickness 1 mm ** Measured @ thickness 0.5 mm



Note

Disclaimer of Warranties and Limitation of Liability

The specifications provided in this data sheet do not constitute a guarantee or warranty of specific product properties ("quality guarantee"). These specifications are derived from our standardized testing procedures conducted under controlled laboratory conditions and are intended to describe the typical properties of the products as expected under standard applications. Variations may occur depending on the specific application. Accordingly, it is the responsibility of the customer to test and evaluate the products for their intended use, and adjustments to the application may be required.

The customer assumes full responsibility for the safety and functionality of their applications in which these products are integrated. Appropriate safety measures must be implemented to prevent bodily injury, fire, or other damages resulting from product defects. The customer is also responsible for ensuring that the design of their application complies with all applicable laws, regulations, codes, and standards.

Unless expressly authorized by us in writing, our products must not be used in any application where product failure or the consequences thereof could reasonably be expected to result in personal injury or harm. We make no representations, warranties, or assurances regarding the accuracy, completeness, or suitability of the information contained herein, including, without limitation, any warranty of non-infringement of third-party intellectual property rights.

We disclaim all liability arising from the application or use of the products described in this document. This document does not grant any license, express or implied, under any patents, copyrights, trade secrets, or other intellectual property rights, whether ours or those of third parties. Furthermore, we make no warranty or guarantee against potential infringement of third-party intellectual property rights arising from the use or application of our products.

Products may contain substances subject to regulatory labeling requirements; such information is provided in the corresponding safety data sheets. This document supersedes all prior information and may be updated or replaced at our discretion. We reserve the right to make changes to this document without notice.

12-2024